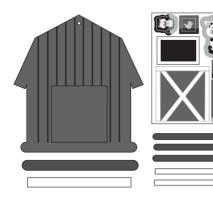
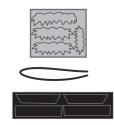
14113280 Craft Stick Barn Ornament Craft Kit

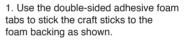
Instructions:

Insert the cording into the hole on the foam backing. Tie the ends of the cording to create the hanger

Using the picture as a guide, adhere the pieces together as shown.







2. Adhere the four barn roof sections, and the additional pieces onto the foam backing as shown.





♠

٨

Share your fun! Tag your photo with **#orientaltrading** on social media!